



## **Curved Glass Ice Cream Freezer**





Model	Size	Refrigerant		
CA-166A	4.0 Cu-Ft	R290		
CA-266A	6.7 Cu-Ft	R290		
CA-296A	7.6 Cu-Ft	R290		
CA-366A	9.3 Cu-Ft	R290		

## STANDARD FEATURES

- CFC free refrigerant and 2.4" foam insulation
- L.E.D. Interior lighting for better viewing
- Dial Thermostat adjust to -15°F to 8°F
- Drainage is in rear, easy to collect water
- Fast freeze time
- 2 Curved Slide-Top LOW-E Tempered Glass lid for easy view. Door locks & keys included.
- Low noise level
- Internal coved corners, easy to clean
- Baskets: removable PVC coated baskets organize items easily
- Supplied with 4 large swivel casters
- Manual Defrost
- Uses R290 Refrigerant, which is eco-friendly and more efficent
- Warranty: 1 years parts and labor





Intertek

CONFORMS TO UL STD.NO. 60335-2-89 **CERTIFIED TO CSA STD. C22.2 NO. 60335-2-89 CONFORMS TO NSF STD.7** 

Items	Description					
External top/side	Curved Glass Sliding Door					
Door	LOW-E Tempered Glass w/Lock					
External back	White Precoated Aluminum					
Cabinet internal	Embossed Aluminum					
Internal floor	Embossed Aluminum					
Insulation	2.4" foam					
Lighting	Interior lighting					

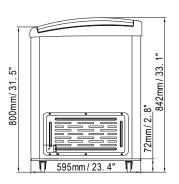
\*Not suitable for installation in a non-commercial or residential applications.

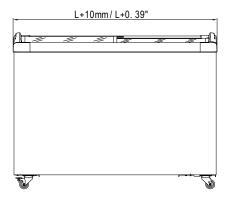
Items Description Temperature control Mechanical 1 to 7 is the coldest Comply to standard ANSI / NSF-7 Refrigerating system Capillary tube Refrigerant R290 -15°F to 8°F Temperature Evaporator/Condenser Aluminum + Copper Condensing unit Side mount

Customer Service (704) 900-2068 Email: greatfood@entree.biz Website: www.entree.biz

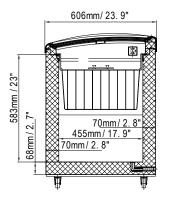


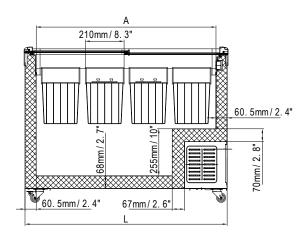
## Schematic Drawing





Model No.	L (Body width)	A (inner width)
CA-166A	770mm/30.3"	649mm/25.6"
CA-266A	1095mm/43.1"	974mm/38.3"
CA-296A	1205mm/47.4"	1084mm/42.7"
CA-366A	1425mm/56.1"	1304mm/51.3"





Model # of Doors	·	Storage CAP	Cabinet Dilli (III)		HP	Voltage /Hz/ph	Amp	NEMA Plug	Cord Lgth	Net/ Crated		
	Doors	Daskets	(Cu-ft)	W	D	Н		/112/pii		riug	(ft)	Weight
CA-166A	2	3	4	30.3	23.4	33.1	1/4	115/60/1	2.0	5-15P	6	95/108
CA-266A	2	4	6.7	43.1	23.4	33.1	1/3	115/60/1	2.5	5-15P	6	117/132
CA-296A	2	5	7.6	47.4	23.9	33.1	2/5	115/60/1	3.0	5-15P	6	128/143
CA-366A	2	6	9.3	56.1	23.9	33.1	2/5	115/60/1	3.0	5-15P	6	148/165